## **Control Flow**

Ordering of what should be done in program execution

- Sequencing: implicit ordering from top to bottom
- Selection: choice is made among two or more statements
- Iteration: program fragment executed repeatedly
- Procedural abstraction: collection of control constructs encapsulated in a single unit
- Recursion: self-referential subroutines

### Expression

Expression produces a value, i.e. literal constant, named variable, constant, or operator (or function) applied to operands (or arguments)

A language may specify the location of function name.

- Prefix: before arguments, e.g. (\*(+ 1 3) 2) in Lisp
- Infix: among arguments, e.g. 1+3 in most imperative languages
- Postfix: after arguments, e.g. post-increment/decrement (++ and--) in C and its descendants

Most imperative languages use infix notation for binary operators, and prefix notation for many operators and other functions.

### Precedence and Associativity

When operators are written in infix notation without parentheses, ambiguity arises as to what is an operand of what, e.g.

a+b\*c\*\*d\*\*e/f should be evaluated as
 ((((a+b)\*c)\*\*d)\*\*e)/f or
 a+(((b\*c)\*\*d)\*\*(e/f)) or
 a+((b\*(c\*\*(d\*\*e)))/f) ?

**Precedence** says that certain operators, in the absence of parentheses, group more tightly than other operators, e.g.

a-b\*c is a-(b\*c)

Associativity says sequences of operators of equal precedence, in the absence of parentheses, group to the left or to the right, e.g.

a-b+c is (a-b)+c

#### Precedence

	Fortran	Pascal	С	Ada
			++, (post-inc., dec.)	
Precedence	**	not	++, (pre-inc., dec.), +, - (unary), &, * (address, contents of), !, ~ (logical, bit-wise not)	abs (absolute value), not, **
	*, /	*,/, div,mod, and	* (binary), /, % (modulo division)	*,/, mod, rem
	+, – (unary and binary)	+, – (unary and binary), or	+, - (binary)	+, - (unary)
Operators at the top group most tightly. In most languages , multiplication and division group more tightly than addition and subtraction.			<<, >> (left and right bit shift)	+, - (binary), & (concatenation)
	<pre>.eq., .ne., .lt., .le., .gt., .ge. (comparisons)</pre>	<, <=, >, >=, =, <>, IN	<, <=, >, >= (inequality tests)	=, /= , <, <=, >, >=
	.not.		==, != (equality tests)	
			& (bit-wise and)	
			^ (bit-wise exclusive or)	
			(bit-wise inclusive or)	
	.and.		٤٤ (logical and)	and, or, xor (logical operators)
	.or.		(logical or)	
2110316 PROG LANG PRIN: CONTROL FLOW	.eqv., .neqv. (logical comparisons)		?: (ifthenelse)	
			=, +=, -=, *=, /=, %=, >>=, <<=, &=, ^=,  = (assignment)	
			, (sequencing)	

### Associativity

Basic arithmetic operators almost always associate left-to-right.

9-3-2 is 4, not 8 because (9-3)-2

Exponentiation usually associates right-to-left.

4\*\*3\*\*2 is 4\*\*(3\*\*2)

Assignment associates right-to-left.

a = b = a+c is (a+c) assigned to b, then the same value assigned to a

### Exercise: Precedence and Associativity

Given the precedence table and associativity rules in the previous slides,

- Apply parentheses to the expression to show how operands are grouped to operators and
- Give the result of the expression
- Where a = 1, b = 2, c = 3, d = 2, e = 2, f = 3

Fortran	a + b * c ** d ** e / f	result is
Pascal	a < b and c < d	result is
С	a < b && c < d	result is

# Evaluation Order within Expression (1)

Precedence and associativity **do not** specify the order in which the operands of a given operator are evaluated, e.g.

Precedence and associativity say a - f(b) - c \* d is (a - f(b)) - (c \* d)Which one is evaluated first, (a - f(b)) or (c \* d)?

Similarly, in f(a, g(b), h(c)), what is the order in which the arguments will be evaluated?

But evaluation order is important.

- Impact on expression result via side effect
  - What if f(b) modifies c and/or d?
  - What if g(b) modifies a and/or c?
- Impact on code improvement
  - In a\*b + f(c), for example, it might be desirable to call f first, because the product a\*b stored in a register would need to be saved (on stack) during the call to f (i.e. run time cost) as f might want to use all registers.

## Evaluation Order within Expression (2)

As for code improvement, most languages then leave the order of evaluation undefined, i.e. compiler can choose whatever order that results in faster code.

Be careful when writing expression in which side effect of evaluating one operand or argument can affect the value of another, e.g. use parentheses to impose ordering.

But Java and C# require left-to-right evaluation (i.e. cleaner semantics over run time cost).

### Exercise: Precedence, Associativity, Evaluation Order

Given the precedence table and associativity rules in the previous slides, and evaluation order within expression is left to right, what is the result of this C program?

```
int give2() { printf("two\n"); return 2; }
int give3() { printf("three\n"); return 3; }
int give4() { printf("four\n"); return 4; }
```

```
int main() {
    printf("%d\n", give4() + give2() * give3() - give4() / give2());
    return 0;
}
```

# Assignment

In imperative language, assignment provides the means to make the changes to the values of variable in memory.

Assignment takes two arguments.

- A value
- A reference to a variable into which the value should be placed.

Assignment has a side effect, i.e. it changes the value of a variable, thereby affecting the result of any later computation in which the variable appears.

```
//C
int max(int x, int y) {
    if (x > y) {return x;} else {return y;}
}
int main()
{    int a, b;
    a = 1; b = 2;
    printf("max is %d\n", max(a, b)); //max is 2
    a = 3;
    printf("max is %d\n", max(a, b)); //max is 3
    return 0;
}
```

```
--Haskell has no assignment and no side effect
a, b :: Int
a = 1
b = 2
max a b
--2
max a b
--2
```

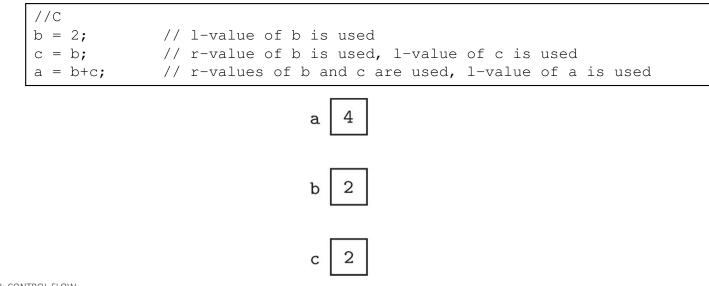
10

# Semantics of Assignment (1)

In value model of variables, a variable is a named container for a value (e.g. Pascal, C, Java's built-in type, PHP).

A variable has two interpretations when used with assignment.

- I-value refers to expression that denotes location.
- **r-value** refers to expression that denotes value.

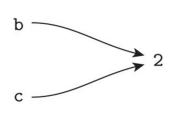


# Semantics of Assignment (2)

In **reference model of variables**, a variable is a named reference to a value (e.g. Clu, Lisp, Haskell, Smalltalk, Java's user-defined type (class), Python, Ruby).

- Every variable is an I-value.
- When a variable appears where an **r-value** is expected, it must **be dereferenced** to obtain the value to which it refers (automatic in most languages).

%Clu	
b := 2;	% l-value of b is used
c := b;	% l-value of b is dereferenced, l-value of c is used
a := b+c;	% l-values of b and c are dereferenced, l-value of a is used
	% 2 and 4 are immutable values at some locations to which any variables can refer



a -

# Short-Circuit Evaluation

Consider these logical expressions,

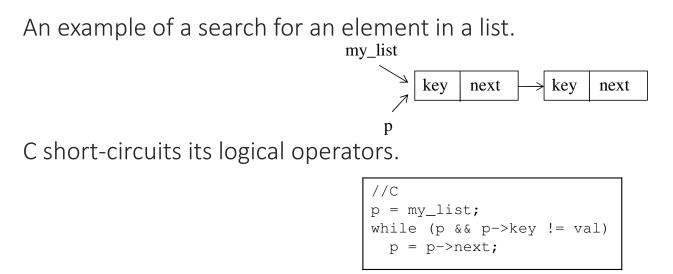
(a < b) and (b < c)

(a > b) or (b > c)

When the overall value of these expressions can be determined from the first half of the computation, compiler will generate code that skips the second half.

This saves time.

# Short-Circuit Changes Semantics of Boolean Expressions



Pascal does not short-circuit. Both <> will be evaluated before and, so run-time semantic error if p is nil (unsuccessful search).

```
(* Pascal *)
p := my_list;
while (p <> nil) and (p^.key <> val) do (*ouch!*)
p := p^.next;
```

### Exercise: Short-Circuit

How can we use short-circuit evaluation to make the following code safer?

const int MAX = 10; int A[MAX]; ... if (A[i] > foo) ...

if (n/d < threshold) ...

# Sequencing

It is the principal means of controlling the order in which side effects occur. When one statement follows another, the first statement executes before the second. Sequence of statements can be enclosed as a compound statement (block), e.g. begin...end or {...}.

### Selection

Most languages employ variant of if ... then ... else ...

if *condition* then *statement* else if *condition* then *statement* else if *condition* then *statement* 

•••

else *statement* 

## Short-Circuited Condition in Selection

In languages with short-circuit, compilers generate target code which evaluates the conditions for branching control to various locations without having to store any boolean values.

```
if ((A > B) and (C > D)) or (E ≠ F) then
    then_clause
else
    else_clause
```

```
r1 := A
r2 := B
if r1 <= r2 goto L4
r1 := C
r2 := D
if r1 > r2 goto L1
L4: r1 := E
r2 := F
if r1 = r2 goto L2
L1: then_clause
goto L3
L2: else_clause
L3:
```

## Nested If

Compilers generate target code which tests each expression sequentially.

```
    – calculate tested expression

                                                        r1 := ...
--Ada
                                                        if r1 \neq 1 goto L1
                                                        clause_A
i := ... -- calculate tested expression
                                                        goto L6
if i = 1 then
                                                   L1: if r1 = 2 goto L2
  clause A
                                                       if r1 ≠ 7 goto L3
elsif i = 2 \text{ or } i = 7 \text{ then}
                                                   12: clause B
  clause_B
                                                        goto L6
elsif i in 3..5 then
                                                   L3: if r1 < 3 goto L4
  clause C
                                                        if r1 > 5 goto L4
elsif i = 10 then
                                                        clause_C
  clause_D
                                                        goto L6
else
  clause E
                                                   L4: if r1 \neq 10 goto L5
end if;
                                                        clause_D
                                                        goto L6
                                                   L5: clause_E
                                                   6:
  2110316 PROG LANG PRIN: CONTROL FLOW
```

### Case/Switch Statements

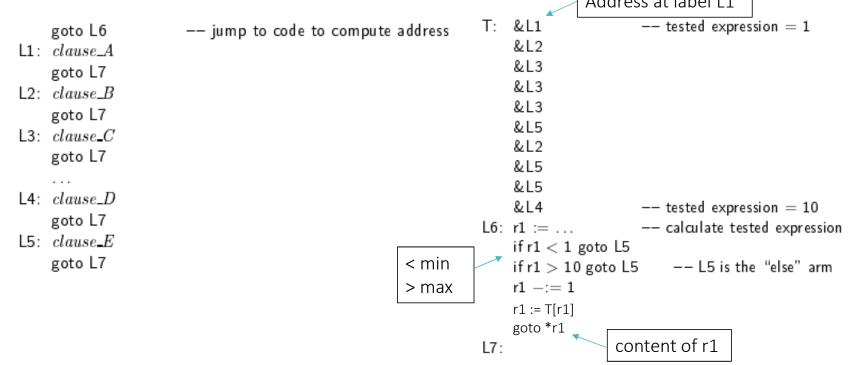
Less verbose syntactically than nested if but the principal motivation is to facilitate the generation of efficient target code.  $_{-- General form}$ 

Ada with case labels and arms	goto L6jump to code to compute address
<pre>casecalculate tested expression is   when 1 =&gt; clause_A   when 2   7 =&gt; clause_B   when 35 =&gt; clause_C   when 10 =&gt; clause_D   when others =&gt; clause_E end case;</pre>	<pre>L1: clause_A goto L7 L2: clause_B goto L7 L3: clause_C goto L7  L4: clause_D goto L7 L5: clause_E goto L7</pre>
2110316 PROG LANG PRIN: CONTROL FLOW	L6: r1 :=computed target of branch goto *r1 L7: 20

## Case/Switch Implementation Example

Code at label T is an array of addresses (called jump table). Each entry is for each value from the lowest to the highest value of the case labels.

L6 checks boundary and fetches corresponding entry from the table and branches to it. So finding the correct arm is in constant time.



## Exercise: Case/Switch Implementation

What is the problem with jump table implementation in the previous slide?

What do you think a compiler should do about it?

# Switch Statement with Fall-Through

Found in C and retained in C++, Java.

- Each possible value for tested expression must have its own label.
- A label with empty arm falls through into the code of subsequent label.
- To get out of a switch, a break statement must be used at the end of an arm, rather than falling through into the next. [switch (... /\*tested expression \*/) {

```
switch (... /*tested expression */) +
case 1: clause_A;
    break;
case 2:
case 2:
case 7: clause_B;
    break;
case 3:
case 4:
case 3:
case 4:
case 5: clause_C;
    break;
case 10: clause_D;
    break;
default: clause_E;
    break; }
```

#### Iteration

In most languages, iteration takes the form of loops. An enumeration controlled loop executes over values in a given finite set. A logically controlled loop executes until some boolean condition changes value. An iterator iterates over elements of any well-defined set (collection).

#### **Enumeration-Controlled Loop**

Test for empty bounds first, i.e. test terminating condition before the first iteration.

```
(* Modula-2: enumeration-controlled *)
FOR i := first TO last BY step DO
...
END
/* C: combination of enumeration- and logically-controlled */
for (i = first; i <= last; i += step) {
...
}</pre>
```

```
\begin{array}{ll} r1 := \mbox{ first} \\ r2 := \mbox{ step} \\ r3 := \mbox{ last} \\ \mbox{ goto } L2 \\ L1: \ \dots & -- \mbox{ loop body; use } r1 \mbox{ for } 1 \\ r1 := \mbox{ r1 } + \mbox{ r2 } \\ L2: \mbox{ if } r1 <= \mbox{ r3 goto } L1 \end{array}
```

# Logically Controlled Loop

Pre-test loop: Loop body may not be executed

while condition do statement

Post-test loop: Loop body is executed at least once.

```
//C
do {
   line = read_line(stdin);
} while line[0] != `$';
```

Mid-test loop: A special statement is nested inside a test for terminating condition.

```
//C
for (;;) {
    line = read_line(stdin);
    if (all_blanks(line)) break;
    consume_line(line);
}
```

## Iterator (1)

True iterator (e.g. Clu, Python, Ruby, C#)

• Any container abstraction provides an iterator that enumerates its items.

```
#Python
#Iterator goes unseen as it is implicitly used
for i in [1, 2, 3]:
 print(i)
. . .
1
2
3
#range(first, last, step) is a built-in iterator.
#It yields integers in the range in increments of step, but not including last.
#It is a function but, when called each time, continues where it last left off, giving next integer.
my list = ['one', 'two', 'three', 'four', 'five']
my_list_len = len(my_list)
for i in range(0, my_list_len, 2):
  print(my_list[i])
. . .
one
three
Five
```

# Iterator (2)

Iterator as an ordinary object (e.g. C++, Java, Ada, Python).

• Provides methods for initialization, generation of the next index value, and testing

```
for completion.
                     //Java
                     ArrayList al = new ArrayList();
                     //add elements to the array list
                     al.add("C");
                     al.add("A");
                     al.add("E");
                     //use iterator to display contents of al
                     System.out.print("Contents of al: ");
                     Iterator itr = al.iterator();
                     while(itr.hasNext()) {
                       Object element = itr.next();
                       System.out.print(element + " ");
                     }
                     Contents of al: C A E
2110316 PROG LANG PRIN: CONTROL FLOW
```

#### Recursion

Functions calling themselves.

Functions calling other functions that call them back in turn.

Any iterative algorithm can be rewritten as a recursive algorithm and vice versa. Which to use in which circumstance is mainly a matter of taste.

#### **Recursion and Iteration**

	ſ	a	if a=b
gcd(a, b)	$\left\{ \right.$	gcd(a-b, b)	if a>b
positive integers, a, b	l	gcd(a, b-a)	if b>a

```
//C
//Iteration, assume a, b > 0
int gcd(int a, int b) {
  while (a != b) {
    if (a > b) a = a-b;
    else b = b-a;
  }
  return a;
}
```

```
//C
//Recursion, assume a, b > 0
int gcd(int a, int b) {
    if (a == b) return a; //base case
    else if (a > b) return gcd (a-b, b);
        else return gcd(a, b-a);
}
```